

# 550 CARDINALSeries





Even with its large size, the Cardinal's dignity has always remained magical. With its simplistic design complemented by the large and soft padded armrests, it can support total body and provide you the perfect comfort.





Allows the seat and back to move together for natural reclining movement.



Superior frame design is quality engineered for lasting durability.



Personalizes the effort needed to ease into a reclining position based on body type.



## Features





Back and legrest adjust independently to suit your reclining preference.



Complete support to the entire body in all positions, even when reclining.



Provides a choice of comfortable positions that lock in place for added safety and support.

## Manual Recliner

### 10T-550 ROCKING RECLINER

Rocking recliners are perfect for those looking to rock and recline, and with total body and lumbar support at all times.

Offer 18 natural reclining comfort positions





### 16T-550

#### WALL RECLINER

Our wall saver recliners let you kick back, even when placed close to a wall, making them perfect for small spaces.



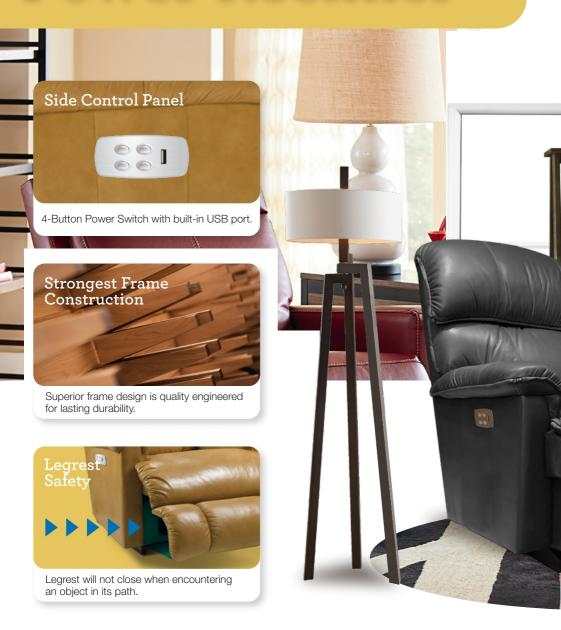
## 1-seat



FEATURES & BENEFITS	10T	16 <b>T</b>
INDEPENDENT BACK & LEGREST POSITION	~	<b>V</b>
SECURE 3-POSITION LOCKING FOOTREST	~	<b>V</b>
ADJUSTABLE THE BACK TENSION	~	<b>/</b>
18 LOCKING RECLINING POSITION	<b>/</b>	/
ROCKING MOTION	<b>~</b>	<b>—</b>
ADJUSTABLE HEADREST		_
WALL PROXIMITY	11 in	6 in

**DIMENSION:** 38" W x 39" D x 41.5" H | Full Extension 66.5"

## Power Recliner



## Features





Back and legrest adjust independently to suit your reclining preference.



Complete support to the entire body in all positions, even when reclining.



### Power ReclineXR/XRw

1PT-550

POWER ROCKING RECLINER (XR)

Innovative rocking recliners offer an independently powered back and legrest for limitless positions.



16P-550

POWER WALL RECLINER (XRw)

Enjoy reclining comfort with space-saving convenience that lets you fully recline just inches from a wall.



## 1-seat

FEATURES & BENEFITS	1PT	16P
BATTERY BACKUP	<b>~</b>	<b>~</b>
LEGREST SAFETY	<b>/</b>	•
INDEPENDENT BACK & LEGREST POSITION	<b>~</b>	•
ROCKING MOTION	<b>/</b>	_
POWER-TILT HEADREST	_	_
POWER LUMBAR SUPPORT		_

**DIMENSION:** 38" W x 39" D x 41.5" H | Full Extension 66.50"

## Sofas

### T33/P33 -550 WALL RECLINING SOFA

La-Z-Boy reclining sofas raise the bar of comfort by letting you raise your feet. Lean back in one of our reclining sofas and you'll never relax the same way again. Available in manual [T33] or power [P33] system.





[T35/P351



### T35/P35 -550 WALL RECLINING SOFA WITH DROP-DOWN TABLE

Suitable for people who like to do many activities while they're on sofa. With a folding table feature in the middle seat, you can place things at your convenience. Available in manual [T35] or power [P35] system.

**DIMENSION:** 86" W x 39" D x 41.5" H | Full Extension 67"

### Loveseats

### T32/P32 -550 WALL RECLINING LOVESEAT

Enjoy double the comfort with our dual reclining loveseats. It can be place mere inches from a wall. Available in either a manual [T32] or power [P32] system.







Independently adjust the left and right backs and legrests


**DIMENSION:** 62" W x 39" D x 41.5" H | Full Extension 67"

# Options &

### MANUAL RECLINER



Changes location of standard right-side handle to left-side sitting.




With our sleek and ergonomic brushed nickel arc handle design, reclining is more stylish than ever.



Enjoy the best of both worlds. Full-reclining comfort and 360° swivel motion.



# Upgrades





Changes location of standard 4-button mounted controller from righ-side to left-side sitting.



Replaces 4-button mounted controller with a hand wand controller.



Adds a rechargeable battery pack to your recliner so you can place your furniture anywhere.

### **POWER RECLINER**



Our superior recliners and sofas come in various styles to complement any room.